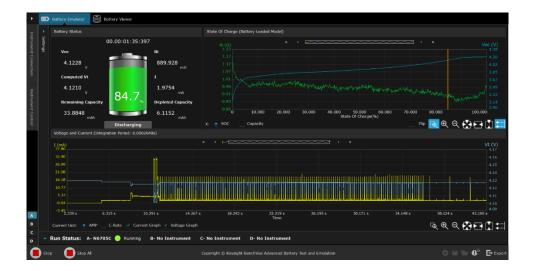
DATA SHEET

BV9210B PathWave BenchVue

Advanced Battery Test and Emulation Software



N6705C DC power analyzer mainframe

• All N6780 Series Source/Measure Units (SMU)

N6700C, N6701C, N6702C low profile, modular power system mainframe

• All N6780 Series Source/Measure Units (SMU)

N7900 Series advanced system power supplies

• All N7900A Series models with or without N7909A power dissipater unit

RP7900 Series regenerative power system

• All RP7900 Series models



Quickly Visualize, Emulate, Profile and Cycle Batteries

The Keysight BV9210B Pathwave BenchVue Advanced Battery Test and Emulation application software provides a test environment for you to easily run battery tests, generate battery models and perform battery emulation using one or more Keysight two-quadrant power supplies. The emulation function allows you to quickly output the desired battery operation conditions. It allows you to cover various test scenarios without having to wait for a real battery to go through discharging or charging conditions. Integrating the BV9210B software with Keysight's advanced two-quadrant product families, covers a broad range of low to high power level applications, across various industries from consumer electronics, medical devices, e-mobility, residential energy storage and automotive. The BV9210B also supports RP7900 Series operation in primary/secondary mode which enables parallel units to be configured easily for greater output current/power.

Features

- Tests and emulates batteries up to 200kW and up to 2000V
- Supports four modes of operation: emulation, profiler, discharge/charge, and cycler
- Creates custom battery models
- Emulate battery characteristics at various temperature
- Controls up to four instruments at a time
- Includes API functions to facilitate integration into your programming environment
- Provides advanced control capabilities capacity rating, state of charge, constant or dynamic level selection, pulse width control, constant resistance discharge, constant power discharge, temperature
- Simultaneously measures voltage and current with its built-in digitizer
- Accurately captures voltage, current, capacity from seconds up to days
- · Creates custom dynamic loading characteristics for discharging
- Import battery models
- Exports combine measurement data
- Provides a graphical view of the battery model
- · Provides customizable battery protection parameters

Profiler - Creating Battery Model Tailored Around Device Behavior

A battery profiler is a must tool to have if you are working with different batteries and need to create your own custom battery model library. This ensures you are getting the most accurate models for battery life predictions tailored to your devices and working scenarios. The BV9210B software has the capability of creating custom battery models. It creates a battery model when discharging or charging a physical battery. Discharging a battery can be performed by either static current or dynamic current loading profile or constant resistance or constant power. A battery model created by the BV9210B will consist of a file with of up to 200 points, each point includes the open circuit voltage (Voc), series resistance (Ri), and state of charge (SoC). The software will continue to build up battery model automatically until the stopping condition is reached. While discharging or charging a battery, in real-time the software continuously captures parameters like Voc, Vt, Ri, Current, Time, Capacity, SoC and Temperature. The profiler also can export all graphed data while the test is running for further analysis.



Figure 1. BV9210B creating a battery model with static profiler function.



Figure 2. BV9210B creating a battery model with dynamic profiler function.

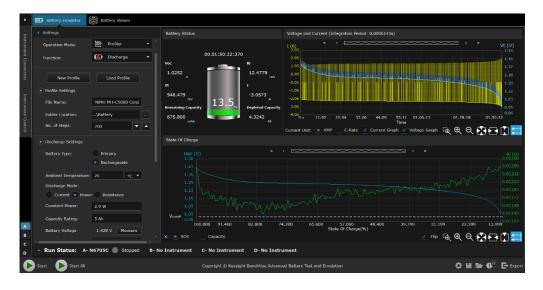


Figure 3. BV9210B creating battery profiler with ambient temperature, constant power discharge features.

Emulation – Battery Emulation Reduces Test Time

Battery emulation is a critical process as it allows one to understand how the battery or the device would behave in a real-life scenario when connected to each other. Using a battery emulator instead of a real battery has many advantages. A battery emulator helps to create a safer test environment and allowing to validate the various operation modes of the device. To emulate battery characteristics, start by loading a battery model into BV9210B Advanced Battery Test and Emulation software. The software algorithm will follow the battery model in real-time and emulate the battery behavior. The software allows two methods for battery models - open profiles generated by the software or importing external battery models with Voc, SoC, and Ri parameters in a CSV file. For simplicity, you will only need to enter four parameters to emulate a battery – capacity rating, current limit, initial SoC, and a cut-off condition. While emulating a battery, it can simultaneously measure voltage and current continuously and save the measurement results. The software also has capability that allows you to load multiple battery models that have been created at different temperatures.

 Settings 		Battery Status			State Of Charge (Ba	ttery Loaded Model)			
Operation Mode:			00.00:13:48:665						
		Voc 3.6696		Ri 1.0449					
		V Computed Vt							
		3.6531		15.7815 mA			more	MA	
		Remaining Capacity	52.0	Depleted Capacity					
		5.2004 mah		4.7996 mAh		0.000 20.000 30.0	00 40.000 50.00 State Of Ch	0 60.000 70.000 80.0	00 100.000 ² .
			Discharging			Capacity	State of Ch		
		Voltage and Current	t (Integration Period	: 0.0002048s)					
		1 (mA) 42.87							Vt (
		36.74				M			
		24,48							3.
						i anno i	IIIII IIII		3.
		6.09 -0.04			ահորդորդորու <mark>ստու</mark>		IN MURBER OF STREET		3. 3.
			12 s 24			01:01 01 Time			
Instrument Settings		Current Unit: 💿 A	MP 🔵 C-Rate 🔽	Current Graph 🤜	Voltage Graph			<u>क</u> छ	2 2 2 1
A Run Status: A-	N6705C 😑 Running B-I	No Instrument C·	- No Instrument	D- No Instru	ment				

Figure 4. BV9210B Emulating Lithium battery powering a low power device.

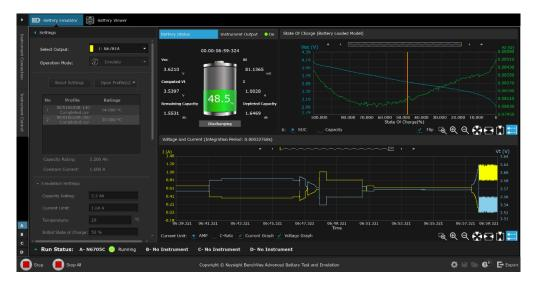
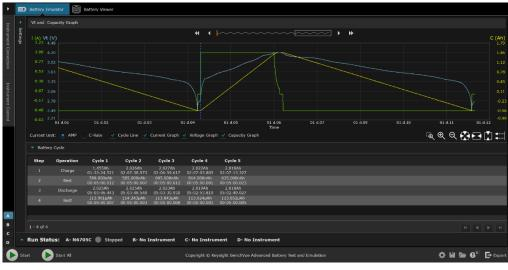


Figure 5. BV9210B Emulating multiple battery models at different temperatures.

Cycler – Life Cycling Battery Characteristics

The cycling function as the flexibility allows you to create a custom sequence of charging, resting, and discharging a battery at various test conditions. The software enables you to make up to 1000 cycle operations on the battery to determine the battery's age effect and reliability under sequence test conditions. While continuously monitoring the battery's health and recording test data parameters of capacity, terminal voltage, current, and time. The cut-off condition features allow you to define a stop condition where cycling will automatically stop once capacity loss percentage is reached.





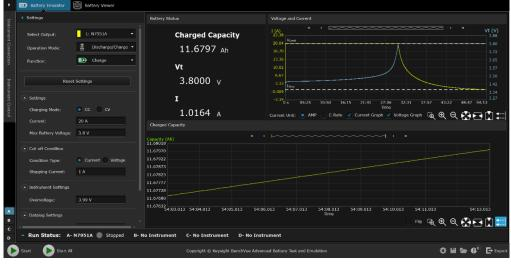


Figure 7. BV9210B Performing a battery charges on iron phosphate battery

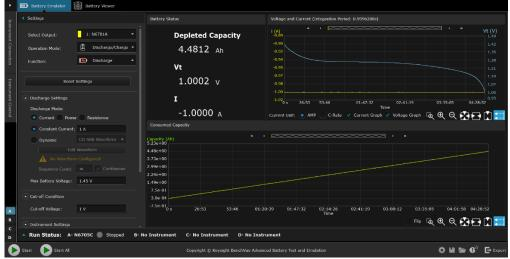


Figure 8. BV9210B enables you to choose various discharge mode option (constant current, power, resistance, and dynamic current discharge)



Figure 9. BV9210B Controlling four instruments at once

Importing Battery Model Characteristics

The BV9210B software provides an easy way for you to import battery models created outside of the BV9210B test environment. You can import a CSV file consisting of the following battery parameters: state of charge, open circuit voltage, and series resistance parameters.

State of Charge(%)	Open Circuit Voltage(V)	Internal Resistance(ohm)	Status
100.00 9.609423		7.544065	
99.50	8.828673	3.889564	
99.00	8.645126	3.791465	
98.50	8.516480	3.767940	
98.00	8.411436	3.780916	
97.50	8.320710	3.804418	
97.00	8.240466	3.840828	
96.50	8.167970	3.886445	
96.00	8.102751	3.927822	
95.50	8.043658	3.971063	
95.00 7.990255		4.014665	
94.50	7.942882	4.057762	
94.00	7.899871	4.098643	

Figure 10. BV9210B Importing a CSV file battery model

Free Trial and Licensing

The BV9210B software is available for download with a 7-day free trial period. Connect to your instrument for free with the built-in 7-day trial license. After the seven-day trial period, an extension trial is available for an additional 30 days once you enter your credentials. To purchase a license, choose the BV9211B single power supply option or the BV9210B multiple power supply option. The purchased license resides on the PC or network, depending on the type of license.

How to Order a License

Step 1 Determine the software model	Step 2 Choose license term	Step 3 Select license type		
 Choose the right software model to automate all the connected power supplies. BV9211B: Allows only one instrument connection at a time. BV9210B: Allows up to four instrument connections at a time. 	Subscription	 Node-locked Transportable USB portable Floating – single site Step 6 Select Delivery method		
Step 4 Select Duration	Step 5 Select USB			
6 months12 months24 months36 months	 Only for "USB portable" 	Paper certificateeMail and paper certificateeMail certificate		

Supported Models

- N6705B, N6705C DC power analyzer mainframe with N6780 Series Source/Measure Units
- N6700C, N6701C and N6702C Low profile mainframe with N6780 Series Source/Measure Units
- N7900 Series advanced power system, all models with or without N7909A power dissipater unit
- RP7900 Series Regenerative Power System, all models

Download software at: www.keysight.com/find/BV9210

Learn more at: www.keysight.com

For more information on Keysight Technologies' products, applications or services, please contact your local Keysight office. The complete list is available at: www.keysight.com/find/contactus

