DATA SHEET

D9010ETHC 10M/100M/1GBASE-T and Energy Efficient Ethernet Compliance Test Application Software

The Keysight Technologies, Inc. compliance test application provides a fast and effortless way to test, debug and characterize your 10M/100M/1GBASE-T Ethernet designs. The Keysight D9010ETHC 10M/100M/1GBASE-T compliance application software for Infiniium real-time oscilloscopes saves you time and money by automating the task of preforming compliance measurements. The tests performed by the D9010EBSC software are based on the IEEE 802.3-2005 and ANSI X3.263-1995 standards specification and for Energy Efficient Ethernet the IEEE802.3az-2010 standard. The test application offers a user-friendly setup wizard and a comprehensive report that includes margin analysis.

To make 1000BASE-T, 100BASE-TX and 10BASE-T measurements with the D9010ETHC 10M/100M/1GBASE-T and Energy Efficient Ethernet compliance application software, you also need the Keysight N5395C Ethernet electrical conformance test fixture. For Energy Efficient Ethernet compliance testing order the Wilder Technologies Energy Efficient Ethernet fixture (P/N: EEE-TPA-ERK). If you If you want to make 1000BASE-T jitter measurements, you also need the Keysight N5396A Gigabit Ethernet jitter test cable. In addition, you can use a wide variety of Keysight waveform generators including the Keysight 33612A as a disturbing signal source and choose from a variety of Keysight vector network analyzers such as the E5080A ENA vector network analyzer to make return loss measurements. Performing these tests gives you confidence in your design. The D9010ETHC 10M/100M/1GBASE-T and Energy Efficient Ethernet compliance application software helps you execute a wide subset of the conformance tests that can be measured with an oscilloscope.





Transform complexity into simplicity

- Setup wizard for quick setup, configuration and test selection.
- Execution speed and proven test algorithm which minimizes test time.
- User-select tests based on the IEEE 802.3-2005 and ANSI X3.263-1995 standards
- For Energy Efficient Ethernet tests the IEEE 802.3az-2010 standard is referenced.
- Reduces the time it takes to characterize your Ethernet design from hours to minutes.
- Reports multi trial results with statistics for each measurement and worst-case result.
- Accurate and repeatable results with Keysight Technologies Infiniium oscilloscopes
- Automated reporting in a comprehensive HTML format with margin analysis

With the D9010ETHC 10M/100M/1GBASE-T and Energy Efficient Ethernet Compliance Test Application Software, you can use the same oscilloscope you use for everyday debugging to perform automated testing and margin analysis based on the IEEE802.3 standard.

D9010ETHC 10M/100M/1GBASE-T with Energy Efficient Ethernet Compliance Application Software Saves You Time

The D9010ETHC 10M/100M/1GBASE-T and Energy Efficient Ethernet compliance test application software saves you time by setting the stage for automatic execution of 10M/100M/1GBASE-T and Energy Efficient Ethernet electrical tests. Part of the difficulty of performing electrical tests for Ethernet transmitters is properly connecting to the oscilloscope, loading the proper setup files, and then analyzing the measured results by comparing them to limits published in the specification. The D9010ETHC 10M/100M/1GBASE-T and Energy Efficient Ethernet Compliance Test Application Software does much of this work for you. The D9010ETHC 10M/100M/1GBASE-T and Energy Efficient Ethernet Compliance Test Application Software automatically configures the oscilloscope for each test, and it provides an informative results report that includes margin analysis indicating how close your product is to passing or failing that test specification.

Easy test definition

The D9010ETHC 10M/100M/1GBASE-T and Energy Efficient Ethernet compliance test application software extends the ease-of-use advantages of Keysight's Infiniium oscilloscopes to testing 10M/100M/1GBASE-T designs. The Keysight automated test engine walks you quickly through the steps required to define the tests you want to make, set up the tests, perform the tests, and view the test results. A setup page enables you to quickly make decisions from the outset regarding the choice of tests and perform functions that affect the testing task. The test selections available in the following steps are then filtered according to the choices made in the setup page. While selecting tests, you can select a category of tests all at once or specify individual tests. You can save tests and configurations as project files and recall them later for quick testing and review of previous test results. Straightforward menus let you perform tests with a minimum of mouse clicks.

🖆 Ethernet Test Application New Device1						
File View Tools Help						
Set Up Select Tests Configure Connect Run Automate Results HTML Report						
Ethernet Test Application	n Test Enviroment Setup					
Ethernet Speed						
🗹 10Base-T 🗹 100Base-T 🗹 1000Base-T 🗹 10Base-T EEE 🗹 1	00Base-T EEE 🖌 1000Base-T EEE					
(1000Base-T						
✓ Use Disturbing Signal Signal: O Use Keysight 33250A	Calibrate Sources					
✓ With TX_TCLK O Use Keysight 33612A						
Use Keysight 81150/60/80A						
Return Loss Test						
O Use Vector Network Analyzer 🔵 Use Data File						
External Instruments						
Status: Not configured Config	ure					
Test Report Comments (Optional)						
	More					
	×					
Messages	Messages					
Summaries (click for details)	Details					
2019-05-16 10:56:06:489 PM Connecting to Infiniium	Application initialized and ready for use.					
2019-05-16 10:56:08:006 PM Connected to Infiniium						
2019-05-16 10:56:09:579 PM Refreshing HTML Report						
2019-05-16 10:56:09:633 PM HTML Report Refreshed						
0 2019-05-16 10:56:15:013 PM Ready	·					

Figure 1. The clean interface of the setup page enables you to quickly make decisions and perform functions that affect the testing task.

Compliance Measurement Tests

The D9010ETHC 10M/100M/1GBASE-T and Energy Efficient Ethernet compliance test application software allows you to run single or multiple tests based on your needs. Highlight a test to show more details including tests limits and references to related details of the specification. Accurate and repeatable results give you confidence in your measurements.

You can also specify the number of test trials and only stop running selected tests when the stop condition is met. The application will save the worst-case test result to help you track down the anomalies in your signals.

🞽 Ethernet Test Application New Device1	
File View Tools Help	
Set Up Select Tests Configure Connect Run Automate Results HTML Report	-
✓ All Ethernet Tests	<u>^</u>
✓ 1000 Base-T	
🖌 🗹 Test Mode 1 Signal Tests (With Disturbing Signal)	
Peak Voltage	
Point A	
✓ Point B	
✓ Difference A,B	
✓ Point C	
o ✓ Point D → ✓ Templates	
 Test Mode 4 Signal Tests (With Disturbing Signal) 	
Common Mode Voltage	
→ Jitter With TX-TCLK	
况 🔸 🔽 Return Loss	
🖉 🔸 🔽 Peak Voltage	
▶ 🖌 Overshoot	
🕨 🗹 Template	~
Test: 1000 Base-T, Point A Peak Output Voltage(w/ Disturbing Signal)	Â
Pass Limits: 670.0 mV < Peak A (w/ Disturbing Signal) < 820.0 mV	
Limit Set: IEEE Std. 802.3ae Specification	U
Description: The magnitude of the voltage at Point A shall fall within the range of 0.67 V to 0.82V (0.75V +/- 0.83dB)	÷
Messages	÷
Summaries (click for details) Details	
2019-05-16 10:56:06:489 PM Connecting to Infiniium Application initialized and ready for use.	~
	V

Figure 2. The Keysight automated test engine quickly guides you through selecting and configuring tests, setting up the connection, running the tests, and viewing the results. You can easily select individual tests or groups of tests with a mouse-click.

Tests Performed

The D9010ETHC 10M/100M/1GBASE-T and Energy Efficient Ethernet compliance test application software performs the following tests as per the IEEE 802.3-2005, ANSI X3.263-1995 and IEEE802.3az-2010 standards. The previous standards have been updated to reflect the IEEE802.3-2018 specification where appropriate.

The following clauses and annexes are included in the D9010ETHC compliance test application:

1000BASE-T Standard reference	Description
IEEE802.3.2005 Sub clause 40.6.1.2.1	Difference A, B peak output voltage*
IEEE802.3.2005 Sub clause 40.6.1.2.1	Point A peak output voltage*
IEEE802.3.2005 Sub clause 40.6.1.2.3	Point A template test*
IEEE802.3.2005 Sub clause 40.6.1.2.1	Point B peak output voltage*
IEEE802.3.2005 Sub clause 40.6.1.2.3	Point B template test*
IEEE802.3.2005 Sub clause 40.6.1.2.1	Point C peak output voltage*
IEEE802.3.2005 Sub clause 40.6.1.2.3	Point C template test*
IEEE802.3.2005 Sub clause 40.6.1.2.1	Point D peak output voltage*
IEEE802.3.2005 Sub clause 40.6.1.2.3	Point D template test*
IEEE802.3.2005 Sub clause 40.6.1.2.3	Point F template test*
IEEE802.3.2005 Sub clause 40.6.1.2.2	Point G droop test*
IEEE802.3.2005 Sub clause 40.6.1.2.3	Point H template test*
IEEE802.3.2005 Sub clause 40.6.1.2.2	Point J droop test*
IEEE802.3-2005 Sub clause 40.8.3.3	MDI common mode output voltage
IEEE802.3-2005 Sub clause 40.6.1.2.5	Jitter master filtered
IEEE802.3-2005 Sub clause 40.6.1.2.5	Jitter master unfiltered
IEEE802.3-2005 Sub clause 40.6.1.2.5	Jitter slave filtered
IEEE802.3-2005 Sub clause 40.6.1.2.5	Jitter slave filtered
IEEE802.3-2005 Sub clause 40.8.3.1	MDI return loss
IEEE802.3-2005 Sub clause 40.6.1.2.4	Transmitter distortion*

* With or without disturbing signal

100BASE-TX Standard reference	Description		
ANSI X3.263-1995, Section 9.1.3	+Vout overshoot		
ANSI X3.263-1995, Section 9.1.3	+Vout overshoot decay		
ANSI X3.263-1995, Section 9.1.3	-Vout overshoot		
ANSI X3.263-1995, Section 9.1.3	-Vout overshoot decay		
ANSI X3.263-1995, Section 9.1.6	AOI +Vout rise time		
ANSI X3.263-1995, Section 9.1.6	AOI +Vout fall time		
ANSI X3.263-1995, Section 9.1.6	AOI +Vout rise/fall time symmetry		
ANSI X3.263-1995, Section 9.1.6	AOI –Vout rise time		
ANSI X3.263-1995, Section 9.1.6	AOI –Vout fall time		
ANSI X3.263-1995, Section 9.1.6	AOI –Vout rise/fall time symmetry		
ANSI X3.263-1995, Section 9.1.8	Duty cycle distortion		
ANSI X3.263-1995, Section 9.1.4	Signal amplitude symmetry		
ANSI X3.263-1995, Section 9.1.9 and	Transmit jitter		
IEEE802.3-2005 Sub clause 25.4.5			
ANSI X3.263-1995, Annex J	UTP AOI template		
ANSI X3.263-1995, Section 9.1.2.2	UTP +Vout differential output voltage		
ANSI X3.263-1995, Section 9.1.2.2	UTP –Vout differential output voltage		
ANSI X3.263-1995, Section 9.1.5	Transmitter return loss		
ANSI X3.263-1995, Section 9.2.2	Receiver return loss		

10BASE-TX Standard reference	Description
IEEE802.3-2005 Sub clause 14.3.1.2.5	Common mode output voltage
IEEE802.3.2005 Sub clause 14.3.1.2.1,	Template MAU
Figure 14-9, Table 14-1	
IEEE802.3.2005 Sub clause 14.3.1.2.1,	Template TP_IDL with TPM
Figure 14-10	
IEEE802.3.2005 Sub clause 14.3.1.2.1,	Template TP_IDL without TPM
Figure 14-10	
IEEE802.3.2005 Sub clause 14.3.1.2.1,	Template Link Pulse with TPM
Figure 14-12	
IEEE802.3-2005 Sub clause 14.3.1.2.1	Peak differential output voltage
IEEE802.3.2005 Sub clause 14.3.1.2.1	Harmonic content
IEEE802.3.2005 Sub clause 14.3.1.2.1 and	Jitter with TPM
Annex B.4.1 and B.4.3.3	
IEEE802.3.2005 Sub clause 14.3.1.2.1 and	Jitter without TPM
Annex B.4.1 and B.4.3.3	
IEEE802.3.2005 Sub clause 14.3.1.2.2 and	Transmitter return loss
Annex B.4.3.2	
IEEE802.3.2005 Sub clause 14.3.1.3.4 and	Receiver return loss
Annex B.4.3.5	

Energy Efficient Ethernet Tests:

1000BASE-Te Standard reference	Description
IEEE 802.3az, Sub clause 78.2, Table 78-2,	Quiet time
Sub clause 40.4.5.2	
IEEE 802.3az, Sub clause 40.4.6.1, Figure	Refresh time
40-15b, Sub clause 40.4.5.2	
IEEE 802.3az, Sub clause 40.6.1.2.5	Transmitter timing jitter
IEEE 802.3az, Sub clause 40.4.5.2	Sleep time
IEEE 802.3az, Sub clause 78.3, Figure 78-4,	Wake time
Sub clause 78.5, Table 78-4	
IEEE 802.3az, Sub clause 40.6.1.2.7	Wake state levels

100BASE-TXe Standard reference	Description
IEEE 802.3az, Sub clause 78.2, Table 78-2,	Quiet time
Sub clause 24.8.3.5	
IEEE 802.3az, Sub clause 78.2, Table 78-2,	Refresh time
Sub clause 24.8.3.5	
IEEE 802.3az, Sub clause 25.4.6	Transmitter timing jitter
IEEE 802.3az, Sub clause 78.2, Table 78-2,	Sleep time
Sub clause 24.2.2.1.1,	
Sub clause 24.8.3.5	
IEEE 802.3az, Sub clause 78.3, Figure 78-4,	Wake time
Sub clause 78.5, Table 78-4	

10BASE-Te Standard reference	Description
IEEE 802.3az, 14.3.1.2.1, Figure 14-12	LTP, w/TPM
IEEE 802.3az, 14.3.1.2.1, Figure 14-10	TP_IDL, w/TPM
IEEE 802.3az, 14.3.1.2.1, Figure 14-9, Table	MAU template
14-1	
IEEE 802.3az, 14.3.1.2.1, and Annex B.4.1,	Jitter w/TPM
B.4.3.3	
IEEE 802.3az, 14.3.1.2.1	Peak differential voltage

Configurability and Guided Connection

The D9010ETHC 10M/100M/1GBASE-T and Energy Efficient Ethernet compliance test application software provides flexibility in your test setup. The application lets you define controls for critical test parameters such as signaling rate, clock recovery used for analysis and customizable violation settings. Once you have configured the tests, the connection page will display the connection diagram for the test you have selected. The compliance application guides you to make connection changes with hookup diagrams when the tests you select require it.

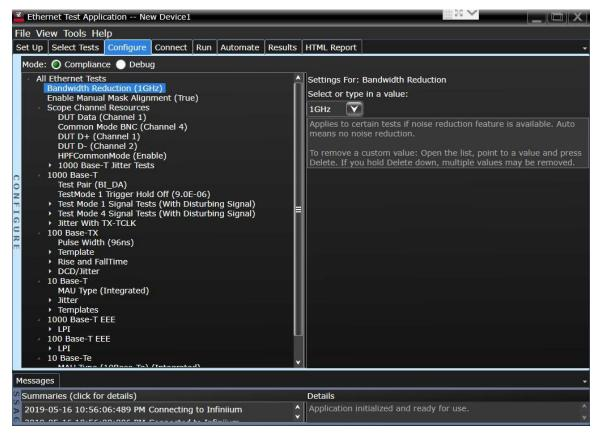


Figure 3. To set up tests, you define the device to test, its configuration, and how the oscilloscope is connected to it.

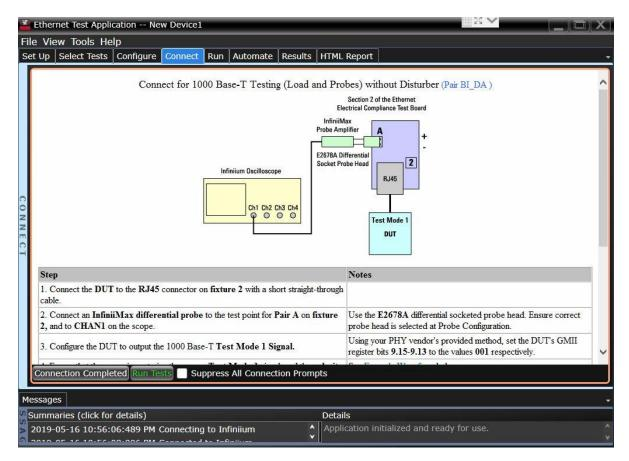


Figure 4. When you make multiple tests where the connections must be changed, the software prompts you with connection diagrams.

Comprehensive Result Analysis

In addition to providing you with measurement results, the D9010ETHC 10M/100M/1GBASE-T and Energy Efficient Ethernet compliance test application software provides a report format that shows you not only where your product passes or fails, but also reports how close you are to the limits specified for a test. You can select the margin test report parameter, which means you can specify the level at which warnings are issued to alert you to electrical tests where your product is operating close to the official test limit defined by the 10M/100M/1GBASE-T and Energy Efficient Ethernet specifications.

e View Tools H	Y	r	<u> </u>									
t Up Select Tests	Configure	Connect	Run	Automate	e Results	HTML	Report					
Test Name							Actual Valu	e Margin %	Pass Lin	nits	# 1	Tri
/ 1000 Base-T, Po	int A Peak Ou	utput Volta	ge(w/o	o Disturbir	ng Signal)		720.1 mV	33.4	670.0 m	IV < VALUE < 820.0 mV	1	
1000 Base-T, Po	nt B Peak Ou	utput Volta	ge(w/o	Disturbir	ng Signal)		716.2 mV	30.8	670.0 m	IV < VALUE < 820.0 m	V 1	
1000 Base-T, Di	ference A,B	Peak Outp	ut Volta	age(w/o C	isturbing S	ignal)	540 m%	46.0	VALUE <	< 1.00 %	1	
1000 Base-T, Po	int C Peak Oi	utput Volta	ge(w/o) Disturbir	ng Signal)		330 m%	83.5	[VALUE]	< 2.00 %	1	
1000 Base-T, Po	nt D Peak O	utput Volta	ge(w/o	o Disturbii	ng Signal)		1.10 %	45.0	[VALUE]	< 2.00 %	1	
1000 Base-T, Po	int A Templat	te Test(w/o	Distu	rbing Sigr	ial)		0.000	100.0	No Mask	: Failures	1	
1000 Base-T, Po	int B Templat	te Test(w/o	Distu	rbing Sigr	ial)		0.000	100.0	No Mask	: Failures	1	
1000 Base-T, Po	int C Templat	te Test(w/o	Distu	rbing Sigr	ial)		0.000	100.0	No Mask	: Failures	1	
1000 Base-T, Po	nt D Templai	te Test(w/o) Distu	rbing Sigr	nal)		0.000	100.0	No Mask	Failures	1	
Additional Info Avgs est Pair	- 128 BI_DA											
	BI_DA											
							5as -100as -500	115 205 1	07 is 100 is	150 m 200 m 250 m 260 m	-25 -150 350/5	5 m 10 m
								Pantsian J -	rii Scale Faritic 303 na/dly 10,03 n	n, Yernsend Smale (ffret ar 121.5 mt/dage 350.0 m7		
ssages												

Figure 5. The D9010ETHC 10M/100M/1GBASE-T with Energy Efficient Ethernet compliance test application software results screen shows a summary of the tests performed, pass/fail status, and margin. Hyperlinks direct you to the more details of that test.

Thorough Performance Reporting

The D9010ETHC 10M/100M/1GBASE-T with Energy Efficient Ethernet compliance test application software generates HTML reports that captures the performance, status and margins of your device under test. It also captures screenshots of critical measurements of your reference and documentation. This report is suitable for printing and sharing with your test vendors, customers and suppliers.

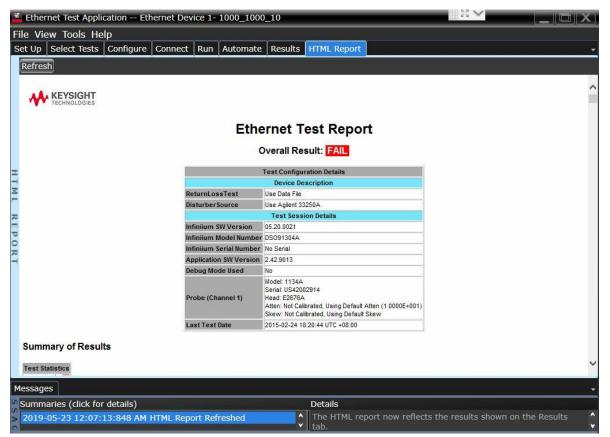


Figure 6. Additional details are available for each test, including the test limits, test description, and test results, including waveforms, if appropriate.

Recommended Ethernet Fixtures



Figure 7. The N5395C standard Ethernet test fixture allows you to test the 10BASE-T, 100BASE-TX and 1000BASE-T transmitter signals. The fixture kit includes a CAT5E cable and the return loss fixture shown below.




Figure 8. The return loss fixture is used to calibrate the VNA for return loss measurements and is included in the standard Ethernet fixture kit.




Figure 8. The EEE-TPA-ERK Wilder Technologies Energy Efficient Ethernet test fixture allows you to test to the 10BASE-Te, 100BASE-TXe and 1000BASE-Te Energy Efficient Ethernet standards. Sold separately through Wilder-Technologies.

Note: If you are not testing Energy Efficient Ethernet, this fixture is not required.

Recommended oscilloscope

The D9010ETHC 10M/100M/1GBASE-T and Energy Efficient Ethernet compliance test application software is compatible with Keysight Infiniium Series oscilloscopes with operating software revision 6.30 or higher.

Data	Minimum	Minimum	Compatible
Rates	Bandwidth	Channels	Oscilloscopes
1000BASE-T (4x250Mb/s)	1 GHz	2	S-Series, V-Series, and UXR

Note: Scope bandwidth is based on the highest data rate for standard Ethernet at 4x250Mb/s.

Software Ordering Information

Model number	Description	Note
D9010ETHC	10M/100M/1GBASE-T with Energy Efficient Ethernet compliance test application software	Required
D9010SCNA	InfiniiScan Event Identification Software for 9000/S-Series	Required
D9020ASIA	Advanced Signal Integrity Software (EQ, InfiniiSim Advanced)	Optional
D9010JITA/D9020JITA	EZJIT Complete - Jitter and Vertical Noise Analysis Software	Required

Example of Hardware Configuration

Model number	Description	Quantity
DSOS104A	1 GHz 4 channel Infiniium S Series Oscilloscope	1
N5395C	Standard Ethernet test fixture kit	1
Wilder Technologies EEE-TPA-ERK P/N 640-0581-001	Energy Efficient Ethernet test fixture kit	1
N5396A	Gigabit Ethernet jitter test cable (for 1000BASE-T jitter test)	1
113XA or 116XA or N2750A	InfiniiMax active differential probe	1
E2678A (used with 113XA or 116XA) or N4822A (used with N2750A)	InfiniiMax socketed differential probe head	1
33612A	80-MHz arbitrary waveform generator (for disturbing signal)	1
E5071C	Vector Network Analyzer that can measure in the 10-100 MHz range.	1

Supported network analyzers: E5080A, E5071C, 8752x/53x, 4395x/96x, E5070x/71x, E5061x/62x, E5063A, N5230A.

Flexible Software Licensing and KeysightCare Software Support Subscriptions

Keysight offers a variety of flexible licensing options to fit your needs and budget. Choose your license term, license type, and KeysightCare software support subscription.

License Terms

Perpetual – Perpetual licenses can be used indefinitely.

Time-based – Time-based licenses can be used through the term of the license only (6, 12, 24, or 36 months).

License Types

Node-locked – License can be used on one specified instrument/computer. **Transportable** – License can be used on one instrument/computer at a time but may be transferred to another using Keysight Software Manager (internet connection required).

USB Portable – License can be used on one instrument/computer at a time but may be transferred to another using a certified USB dongle (available for additional purchase with Keysight part number E8900-D10).

Floating (single site) – Networked instruments/computers can access a license from a server one at a time. Multiple licenses can be purchased for concurrent usage.

KeysightCare Software Support Subscriptions

Perpetual licenses are sold with a 12 (default), 24, 36, or 60-month software support subscription. Support subscriptions can be renewed for a fee after that.

Time-based licenses include a software support subscription through the term of the license.

Selecting your license:

- **Step 1.** Choose your software product (e.g. S1234567A).
- Step 2. Choose your license term: perpetual or time-based.
- Step 3. Choose your license type: node-locked, transportable, USB portable, or floating
- Step 4. Depending on the license term, choose your support subscription duration.

KeysightCare Software Support Subscription provides peace of mind amid evolving technologies.

- Ensure your software is always current with the latest enhancements and measurement standards.
- Gain additional insight into your problems with live access to our team of technical experts.
- Stay on schedule with fast turnaround times and priority escalations when you need support.

Learn more at: www.keysight.com

For more information on Keysight Technologies' products, applications or services, please contact your local Keysight office. The complete list is available at: www.keysight.com/find/contactus

