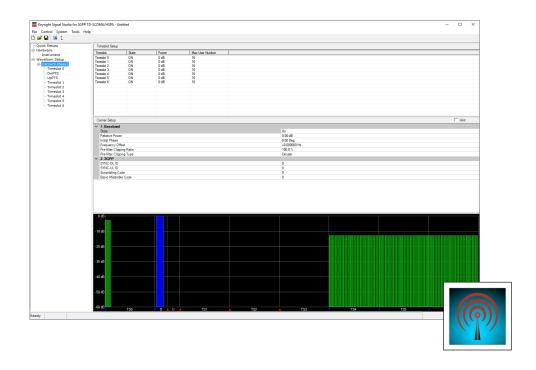
Keysight Technologies Signal Studio for TD-SCDMA/HSPA N7612C

Technical Overview



- Create Keysight validated and performance optimized reference signals compliant with 3GPP 1.28 Mcps TDD and TD-SCDMA/HSPA
- All 3GPP physical and transport channels for TD-SCDMA/HSPA and HARQ, CQI and ACK/ NACK functionality in HSPA mode
- Use predefined reference measurement channels (RMC) and fixed reference channels (FRC) to perform UE and BTS receiver conformance testing
- Easy-to-use, application-specific graphical user interface for configuring signals
- Accelerate the signal creation process with a user interface based on parameterized and graphical signal configuration and tree-style navigation



Simplify TD-SCDMA/HSPA Signal Creation

Signal Studio software is a flexible suite of signal-creation tools that will reduce the time you spend on signal simulation. For TD-SCDMA/HSPA, Signal Studio's performance-optimized reference signals—validated by Keysight—enhance the characterization and verification of your devices. Through its application-specific user-interface you'll create standards-based and custom test signals for component, transmitter, and receiver test.

Component and transmitter test

Signal Studio's basic capabilities use waveform playback mode to create and customize waveform files needed to test components and transmitters. Its user friendly interface lets you configure signal parameters, calculate the resulting waveforms and download files for playback. The applications for these partially coded, statistically correct signals include:

- Parametric test of components, such as amplifiers and filters
- Performance characterization and verification of RF sub-systems

Receiver test

Signal Studio's advanced capabilities enable you to create fully channel-coded signals for receiver bit-error-rate (BER), or block-error-rate (BLER) analysis.

Applications include:

- Performance verification and functional test of receivers, during RF/baseband integration and system verification
- Coding verification of baseband subsystems, including FPGAs, ASICs, and DSPs

Apply your signals in real-world testing

Once you have setup your signals in Signal Studio, you can download them to a variety of Keysight instruments. Signal Studio software complements these platforms by providing a cost-effective way to tailor them to your test needs in design, development and production test.

- Vector signal generators
 - MXG X-Series
 - EXG X-Series
 - PSG
 - ESG
 - M9381A PXIe VSG
- E6640A EXM wireless test set
- M8190/95A arbitrary waveform generator
- M9420/21A PXIe VXT vector transceiver

Typical Measurements

Test components with basic capabilities:

- IMD / NPR
- ACLR
- CCDF
- EVM
- Modulation accuracy
- Code domain power
- Channel power
- Occupied bandwidth

Verify receivers with advanced capabilities:

- Sensitivity
- Maximum input level
- Selectivity
- Blocking
- Intermodulation
- Power control

Component and Transmitter Test



Figure 1. Typical component test configuration using Signal Studio's basic capabilities with a Keysight X-Series signal generator and an X-Series signal analyzer

Signal Studio's basic capabilities enable you to create and customize TD-SCDMA/HSPA signals to characterize the power and modulation performance of your components and transmitters on BTS and UE. Easy manipulation of a variety of signal parameters, including switching point, code domain power, and modulation type, simplifies signal creation.

- Create spectrally-correct signals for ACLR, channel power, spectral mask, and spurious testing
- Set parameters such as channel power and data channel modulation type (QPSK, 16QAM, 64QAM) for modulation verification and analysis, such as EVM tests
- Configure multi-carrier waveforms, each with modulation type, frequency offsets, timing offsets, power, baseband filter, and cell ID
- View CCDF, spectrum and time domain graphs to investigate the effects of power ramps, modulation formats, power changes, clipping, and other effects on device performance
- Simultaneously turn off all uplink and downlink timeslots to meet the requirements of power amplifier tests
- Generate slot-length based waveforms to help make fast PA tests with a waveform sequence.
- Use pre-defined Fixed Reference Channel(FRC) for UE component and transmitter tests

Receiver Test

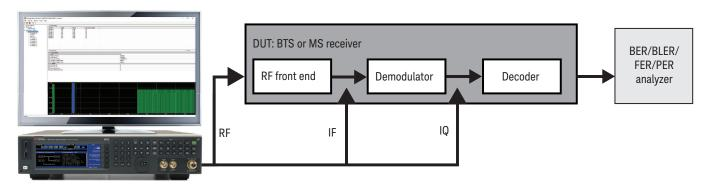


Figure 2. Generate fully channel-coded signals to evaluate the BER, BLER, PER, or FER of your receiver with Keysight X-Series signal generators and Signal Studio's advanced capabilities

Signal Studio's advanced capabilities address applications in TD-SCDMA/HSPA receiver test, including the verification of baseband designs and the integration of the baseband and RF modules. Using waveform playback mode enables transport-channel coding to validate BTS and UE receiver characteristics and performance.

BTS receiver testing

- Choose from a variety of pre-defined reference measurement channel (RMC) and FRC configurations for BTS receiver conformance testing
- Turn on the DPCH0 state to simulate multiple UE co-existence
- Customize rate matching attributes in the RMC configurations
- Configure uplink signals and HARQ feedback in HSDPA mode
- Set TFCI value based on BTS receiver configurations
- Advanced functional testing with HSUPA channels including E-PUCH, E-AGCH and E-HICH with transport layer coding
- Pre-defined uplink multi-code per standard requirement

UE receiver testing

- Choose a pre-defined reference measurement channel (RMC) configuration for early baseband verification
- Create HS-DSCH, HS-SCCH and HS-PICH in HSDPA mode
- Customize rate matching attributes in the RMC configurations
- Set TFCI values based on BTS receiver configurations
- Select downlink transmission CRC size, channel coding type and TTI value

TD-SCDMA BTS testing

The 3GPP TS25.142 specification defines how to test TD-SCDMA base station transmitters and receivers.

To address the challenges of testing TD-SCDMA components and receivers, Signal Studio for TD-SCDMA/HSPA enables you to generate multiple carriers and standard compliant reference measurement channels. The user interface allows you to adjust the carrier spacing, power offset, number of carriers, channel coding type, CRC size, and TFCI value to meet your test needs.

Features Summary

TD-SCDMA/HSPA	Component & transmitter testing	Receiver testing
Signal Studio	Basic waveform playback mode	Advanced waveform playback mode
TD-SCDMA	÷	*
TD-HSDPA	*	*
Calibrated AWGN	*	*
Code domain and CCDF graphs	*	*
Multi-carrier timing and clipping	*	*
Short length waveform	*	*
Downlink		
Up to 12 carriers	*	*
Preconfigured RMC signals		*
PDSCH selectable modulations: QPSK,8PSK, 16QAM, 64QAM	*	*
DL-SCH selectable CRC size, TTI, channel coding type, TFCI		*
S1/S2 phase pattern selection	*	*
HS-DSCH, HS-DCCH, and HS-SICH generation		*
Uplink		
Up to 12 carriers	*	*
Preconfigured RMC/FRC signals with transport channel coding		*
PRACH signal generation		*
Selectable UL-SCH coding rate, CRC size, data payload		*
HSUPA channels (E-PUCH, E-AGCH, and E-HICH)		*

Supported Standards

3GPP technical specification	Version
TS25.142	V11.4.0
TS25.221	V11.0.0
TS25.222	V11.0.0
TS25.321	V11.5.0
TS34.122	V11.6.0

Base station conformance tests (3GPP TS25.142)

TD-SCDMA/HSPA	Component & transmitter testing	Receiver testing	
Signal Studio	Basic waveform playback mode	Advanced waveform playback mode	
Maximum output power	*		
Frequency stability	*		
Output power dynamics	*		
Transmit ON/OFF power	*		
Output RF spectrum emissions	÷		
Transmit intermodulation	÷		
Transmit modulation	*		
Reference sensitivity level Dynamic range		\$	
Adjacent Channel Selectivity (ACS)		\$	
Blocking characteristics		\$	
Intermodulation characteristics		\$	
Spurious emissions		*	

Performance Characteristics

Definitions

Specification (spec):

Represents warranted performance of a calibrated instrument that has been stored for a minimum of 2 hours within the operating temperature range of 0 to 55 °C, unless otherwise stated, and after a 45 minute warm-up period. The specifications include measurement uncertainty. Data represented in this document are specifications unless otherwise noted.

Typical (typ):

Represents characteristic performance, which 80% of the instruments manufactured will meet. This data is not warranted, does not include measurement uncertainty, and is valid only at room temperature (approximately 25 °C).

Measured (meas):

An attribute measured during the design phase for purposes of communicating expected performance, such as amplitude drift vs. time. This data is not warranted and is measured at room temperature (approximately 25 °C).

The following performance characteristics apply to the instruments indicated in the respective tables. For performance characteristics of other instruments, refer to the respective product data sheet.

ACLR performance

		N5172B and N5182B MXG			M9381A VSG		
		Star	Standard Option UNV		n UNV	Standard	
Configuration	Offset	Specification (dBc)	Typical (dBc)	Specification (dBc)	Typical (dBc)	Measured (dBc)	Typical (dBc)
1 carrier	Adjacent (1.6 MHz)	-74.7	-75.6	-74.7	-75.2	-67.7	-67.2
i carrier	Alternate (3.2 MHz)	-76.2	-78.7	-76.2	-79.4	-75.0	-75.1
3 carrier	Adjacent (1.6 MHz)	-68	-71.5	-69.3	-71.6	-70.3	-69.0
5 Carrier	Alternate (3.2 MHz)	-69.7	-73.2	-71.3	-75	-74.5	-73.3
6 carrier	Adjacent (1.6 MHz)	-66.5	-69.7	-67.8	-71.1	-71.3	-70.2
o carrier	Alternate (3.2 MHz)	-66.4	-70.1	-68.6	-72.8	-74.4	-73.3

EVM performance

	N5172B and N5182B with Option UNV	M9381A	M9420A	
Configuration	Measured EVM	Typical EVM	Nominal EVM	
1 carrier	< 0.37%	0.37% rms	< 0.5% rms	

Ordering Information

Software licensing and configuration

Signal Studio offers flexible licensing options, including:

- Node-locked: Allows you to use the license on one specified instrument/computer.
- Transportable: Allows you to use the license on one instrument/computer at a time.
 This license may be transferred to another instrument/computer using Keysight's online tool.
- Floating: Allows you to access the license on networked instruments/computers from a server, one at a time. For concurrent access, multiple licenses may be purchased.
- Time-based: License is time limited to a defined period, such as 12-months.

Try Before You Buy!

Free 30-day trials of Signal Studio software provide unrestricted use of the features and functions, including signal generation, with your compatible platform. Redeem a trial license online at

www.keysight.com/find/SignalStudio_trial

N7612C Signal Studio for 3GPP TD-SCDMA/HSPA

Waveform playback licenses (N7612EMBC)

Software	Support Contract	Description
N7612EMBC-1FP	R-Y5B-001-A ²	Node-locked perpetual license
N7612EMBC-1FL	R-Y4B-001-L ¹	Node-locked 12-month license
N7612EMBC-1TP	R-Y5B-004-D ²	Transportable perpetual license
N7612EMBC-1TL	R-Y4B-004-L1	Transportable 12-month license

Software support subscription for perpetual licenses 3

Support Contract	Description
R-Y6B-001-L	12-months of support for node-locked licenses
R-Y6B-004-L	12-months of support for transportable licenses
R-Y6B-501	1-month of support for node-locked licenses (extension after 1st year)
R-Y6B-504	1-month of support for transportable licenses (extension after 1st year)

Hardware configurations

To learn more about compatible hardware and required configurations, please visit: www.keysight.com/find/SignalStudio_platforms

PC requirements

A PC is required to run Signal Studio. www.keysight.com/find/ SignalStudio_pc

Model numbers & options

To learn more about Signal Studio licensing, model numbers and options, please visit: www.keysight.com/find/signalstudio model

- 1. All time-based software licenses include a 12-month support contract.
- Support contracts must be purchased for all perpetual licenses in the first year. All software
 upgrades and KeysightCare support are provided for software licenses with valid support contracts.
- 3. After the first year, support contracts for all perpetual licenses may be extended with annual and monthly support extensions.

Websites

www.keysight.com/find/SignalStudio www.keysight.com/find/N7612C

Comprehensive Online Documentation www.keysight.com/find/signalstudio_support

Signal Studio and Signal Creation Software www.keysight.com/find/signalstudio_software

Keysight's TD-SCDMA and HSPA design and test solutions www.keysight.com/find/td-scdma www.keysight.com/find/HSPA

Literature

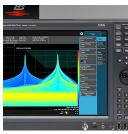
Signal Studio Software, Brochure, literature number 5989-6448EN

Evolving Since 1939

Our unique combination of hardware, software, services, and people can help you reach your next breakthrough. We are unlocking the future of technology.

From Hewlett-Packard to Agilent to Keysight.







myKeysight

myKeysight

www.keysight.com/find/mykeysight

A personalized view into the information most relevant to you.

http://www.keysight.com/find/emt_product_registration

Register your products to get up-to-date product information and find warranty information.

KEYSIGHT SERVICES
Accelerate Technology Adoption.
Lower costs.

Keysight Services

www.keysight.com/find/service

Keysight Services can help from acquisition to renewal across your instrument's lifecycle. Our comprehensive service offerings—onestop calibration, repair, asset management, technology refresh, consulting, training and more—helps you improve product quality and lower costs.



Keysight Assurance Plans

www.keysight.com/find/AssurancePlans

Up to ten years of protection and no budgetary surprises to ensure your instruments are operating to specification, so you can rely on accurate measurements.

Keysight Channel Partners

www.keysight.com/find/channelpartners

Get the best of both worlds: Keysight's measurement expertise and product breadth, combined with channel partner convenience.

www.keysight.com/find/n7612c

For more information on Keysight Technologies' products, applications or services, please contact your local Keysight office. The complete list is available at: www.keysight.com/find/contactus

Americas

Canada (877) 894 4414 Brazil 55 11 3351 7010 Mexico 001 800 254 2440 United States (800) 829 4444

Asia Pacific

Australia 1 800 629 485 China 800 810 0189 Hong Kong 800 938 693 India 1 800 11 2626 Japan 0120 (421) 345 Korea 080 769 0800 1 800 888 848 Malaysia 1 800 375 8100 Singapore Taiwan 0800 047 866 Other AP Countries (65) 6375 8100

Europe & Middle East

For other unlisted countries: www.keysight.com/find/contactus (BP-9-7-17)

0800 0260637



United Kingdom

www.keysight.com/go/quality

Keysight Technologies, Inc. DEKRA Certified ISO 9001:2015 Quality Management System

This information is subject to change without notice.

© Keysight Technologies, 2013 - 2018

Published in USA, April 24, 2018

5992-2784EN

www.keysight.com

